

# 14 A Allan Street, Lake Tekapo

# Lot 1 DP 489462

Wind Zone Earthquake Zone Exposure Zone Snow Zone : N4

	INDEX	PAGE
	Site Plan	01
	Floor Plan - House	02
	Floor Plan - Garage Workshop	03
	House Layout	04
	Garage Layout	05
	MAXRaft	06 - 12
	Foundations	13
	Retaining Wall Details	14 - 15
	Corrugated Wall Cladding Construction Detail	16 - 18
	Bevel Back Construction Details	19 - 20
<b>\</b>	Framing Details	21 - 25
	Construction Details	26 - 27
	Roofing Details	28 - 31
	Cross Sections	32 - 38
	Elevations	39 - 40
	Plumbing	41 - 42
	Window and Door Schedule	43 - 44
	Waterproofing	45
	Electrical	46
	External Stair Case	47
	Soak Pit	48

BL and SJ Rae Family Trust 14A Allan Street Lake Tekapo

SHEET TITLE:

Title Page



Jen Pen Limited Jenny Bouwer

postal: 1 Kim Lane, Nawton, Hamilton 3200 email: Jenny@jenpen.co.nz mobile: 0220142307

REV	DATE	AMENDMENT	REV	DRAWING NO
			SCALE	1:1000

### General

All construction is to be in accordance with this specification, the technical standards associated with that work, the manufacturer's literature, and generally accepted good trade practices.

Construction of the work shall be carried out by competent, experienced tradesmen.

Excavated material is to be removed from site unless otherwise noted. The contractor is to verify all details and dimensions on site prior to commencing any work.

Do not scale from drawings.

All standards referred to in this specification are assumed to be the most recent issue of the standard including amendments.

This should be read in conjunction with structural engineers drawings.

Datum, existing floor level to be used to set levels

Owners reasonability to maintain, good ground clearances & maintenance. FFL 225mm min ground clearance to natural ground or 150mm min to permanent material

#### Concrete

- C1. All concrete work shall comply with NZS 3109:2003, CONCRETE CONSTRUCTION.
- C2. Concrete production must comply with NZS 4210:2001
- C3. Construction of buildings under consideration complying with NZS 3604, NZS 4229, NZS 3104 and NZS 3109:2033
- C4. All concrete shall be high grade with a compressive strength of not less than 20MPa at 28 days.

#### Timber Durability

(Refer to standard NZS 3602:2003)

- T1. All timbers to be SG8 kiln dried unless specified
- T2. Timber treatment: H3.2 treated (L.O.S.P. treatment is not acceptable, accept plywood).
- T3. Timber treatment of ACO or CuAz preservatives all fixings to be Stainless Steel type 304
- T4. Fixing through H3.2 treated timber to be Stainless Steel
- T5. Treated timber cut faces to be treated with Holdfast Metalex wood protector or similar product

### Roofing

Roof to be installed to NZBC E2/AS1:2011 NZ Metal Roof and Wall Cladding Code of Practice 0.4 Colorsteel Endura corrugated iron longrun Foam strips to fit the sheet profile Ecofoam Gutters

Metal profile Colorsteel continuous gutter on metal profile fascia boards 80mm Ø PVC downpipes

#### Drainage

Onsite Soak Pit

Soffit Lininas

4.50mm thk fibre cement linings with PVC jointers sealed and painted white

#### Exterior Cladding

Colorsteel Endura placed vertically, direct fixed.

HERMAN Pacific HP 56 Cedar Horizontal Shiplap weatherboard over drained Cavibats Installed to manufactures specifications

### Interior Cladding

Bedrooms and Living areas 12mm plywood directly fixed to studs on wall with 5mm negative detail between 2400 x 1200 sheets

Bathrooms 100mm grooved 12mm plywood vanished on ceilings. Hardies tile board covered in wall tiles

#### Insulation

L1. R2.6 Ceiling EARTHWOOL L2. R3.2 (140mm wall) EARTHWOOL L3. R1.85 Pod Floor

Powdercoated Aluminum windows & doors All double glazed units Manufactures to supply all flashings as required in High wind zone.

#### Glazing

Mirrors & Shower doors in bathrooms Grade 'A' Safety glass Toughened in accordance with NZS 4223.3:2016

### General Structural Fixings Notes

Note: All Timbers to be VSG8, Unless noted otherwise NZS 3602:2003.

#### Bottom plate to timber floor

- External walls & internal wall bracing elements
   Hand Driven nails 2 /100 x 3.75 @ 600mm crs or
   Power Driven nails 3 /90 x 3.15 @ 600mm crs
- Internal walls (may be nailed to floor decking)
  Hand Driven nails 1/100 x 3.75 @ 600mm crs
  Power Driven nails 1/90 x 3.15 @ 600mm crs
- 3. Trimmer not exceeding 2.4m long Hand Driven nails - 4 /100 x 3.75 end nailed or Power driven nails - 6 /90 x 3.15 end nailed

#### Stud to plate

4. 4/75 x 3.15 (skewed) or 2/100 x 3.75 (end nailed) (Refer Table 8.19 - Nailing Schedule in NZS 3604:2011).

#### Top plate

 Type B - 2 /90 x 3.15 end nails + 2 wire dogs ALT 4.7kN (Refer to Table 8.18 - Fixing of top plate of wall to supporting members in NZS 3604:2011 for standard nailing).

#### Purlins

 Type T - 1/10g self-drilling screw, 80mm long fixing ALT 2.4kN (Refer Table 10.10 - Fixing Purlins on their flat in NZS 3604:2011)

#### Load Bearing Walls

2.45m high, 140 x 45 @ 600mm crs.
 (Refer table 8.2 - Studs in laddering walls - SG8 NZS 3604:2011)

#### None Bearing Walls

8. 2.45m high, 90 x 45 @ 600mm crs. (Refer table 8.4 - Studs in non-loadbering walls - SG8 NZS 3604:2011)

#### REFER TO ATTACHED SMARTSPEC FOR SPECIFICATIONS

#### Note:

All dimensions to be checked on site prior to ordering materials, by the main Building Contractor  $\,$ 

THESE DRAWINGS SHOULD BE READ IN CONJUNCTION WITH THE ENGINEERING SPECIFICATIONS AS NOTED AND WITH SPECIFICATION PROVIDED SEPARATELY

OD TITI E

BL and SJ Rae Family Trust 14A Allan Street Lake Tekapo SHEET TITLE:

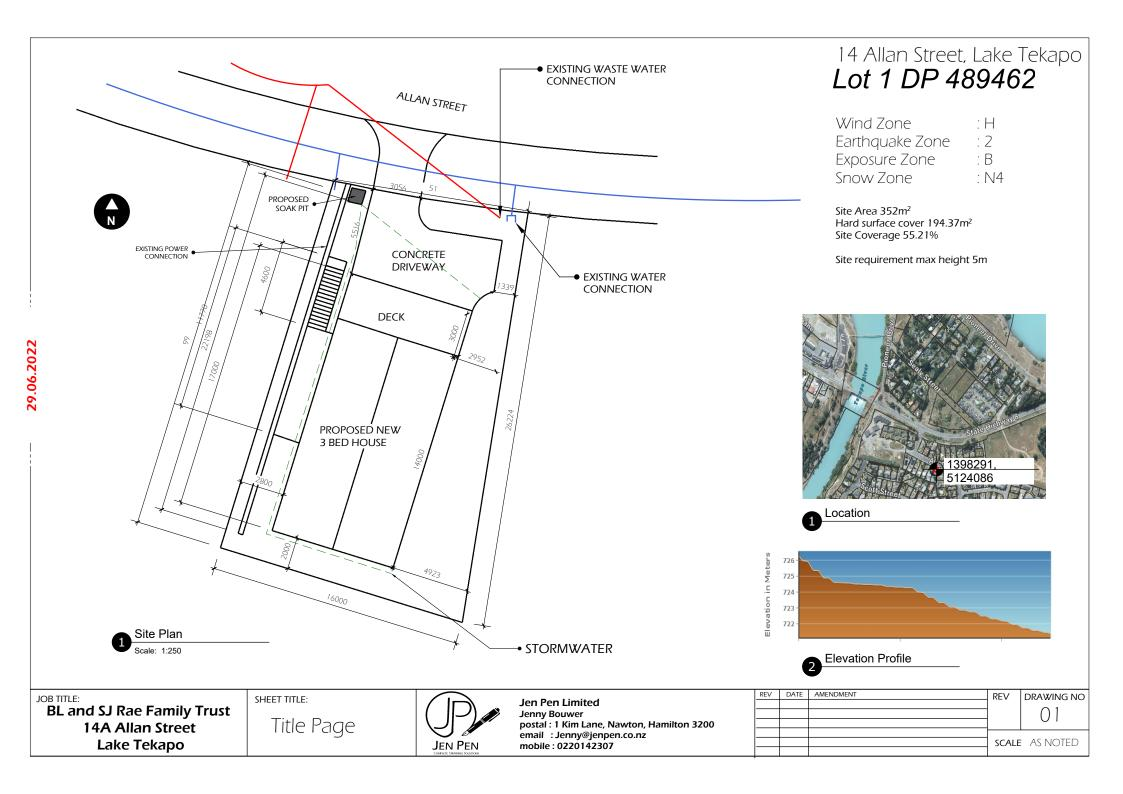
Notes



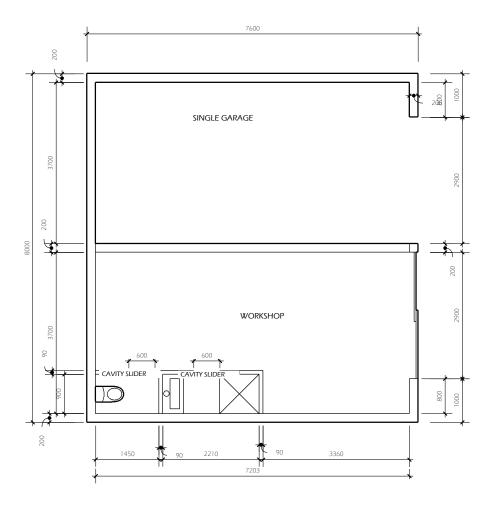
Jen Pen Limited Jenny Bouwer

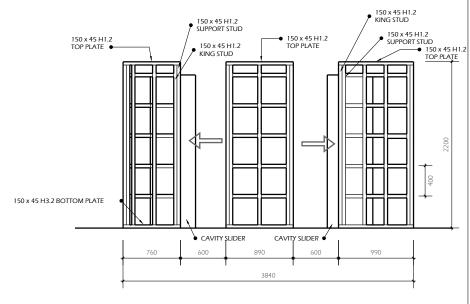
postal: 1 Kim Lane, Nawton, Hamilton 3200

REV	DATE	AMENDMENT	REV	DRAWING NO
			SCALE	.









Floor Plan - Garage and Workshop

FRAMING LINE 3 WORKSHOP

JOB TITLE:

BL and SJ Rae Family Trust 14A Allan Street Lake Tekapo

SHEET TITLE:

Floor Plan Garage and Workshop



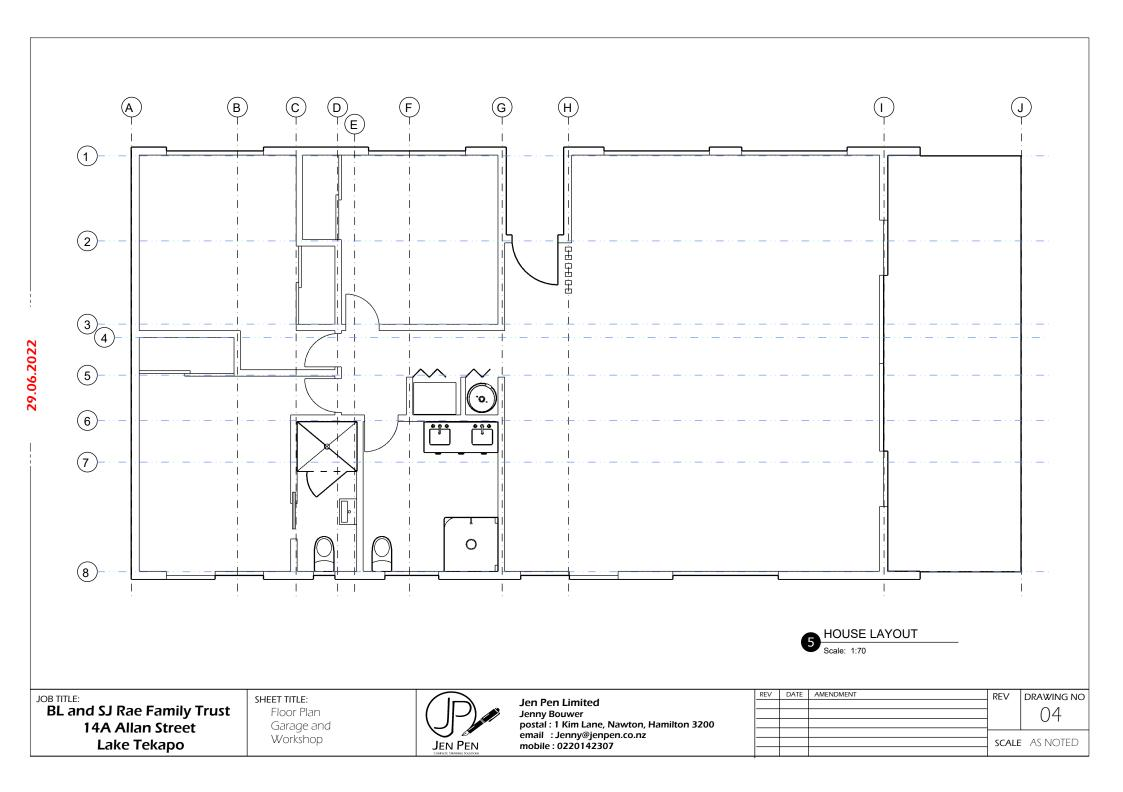
Jen Pen Limited

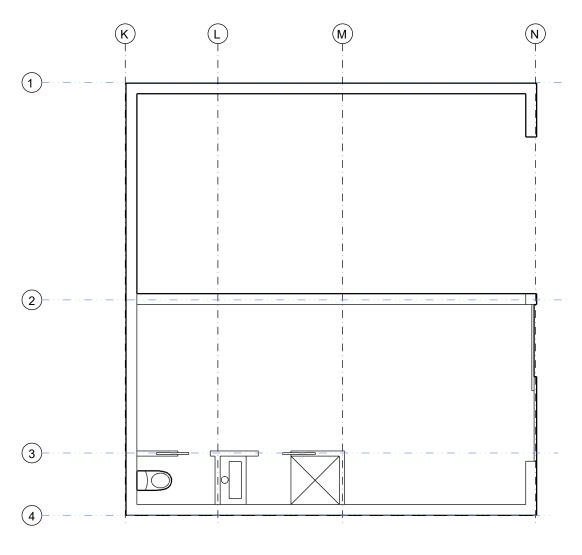
Jenny Bouwer

postal: 1 Kim Lane, Nawton, Hamilton 3200

email	: Jenny@jenpen.co.r	١Z
mobile	-: 0220142307	

REV	DATE	AMENDMENT	REV	DRAWING NO
				$\cap$
				03
			SCALE	: AS NOTED







JOB TITLE:

BL and SJ Rae Family Trust 14A Allan Street Lake Tekapo

SHEET TITLE:

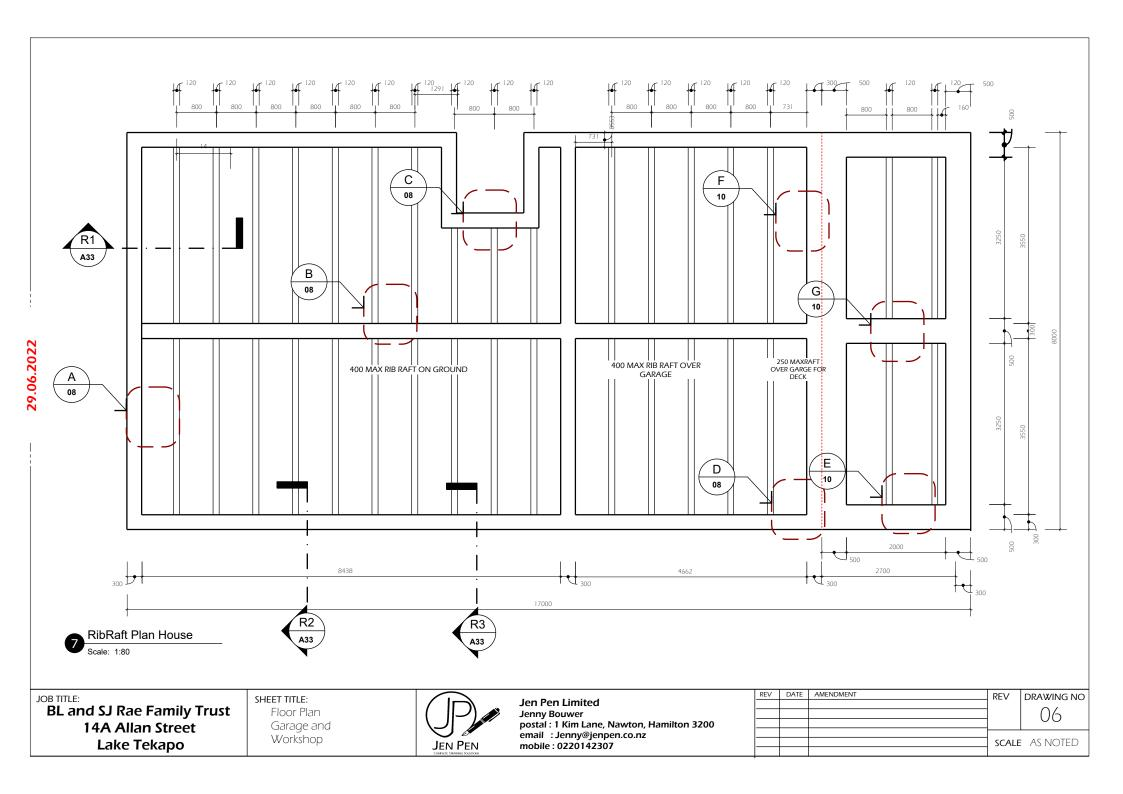
Garage and Workshop Layout

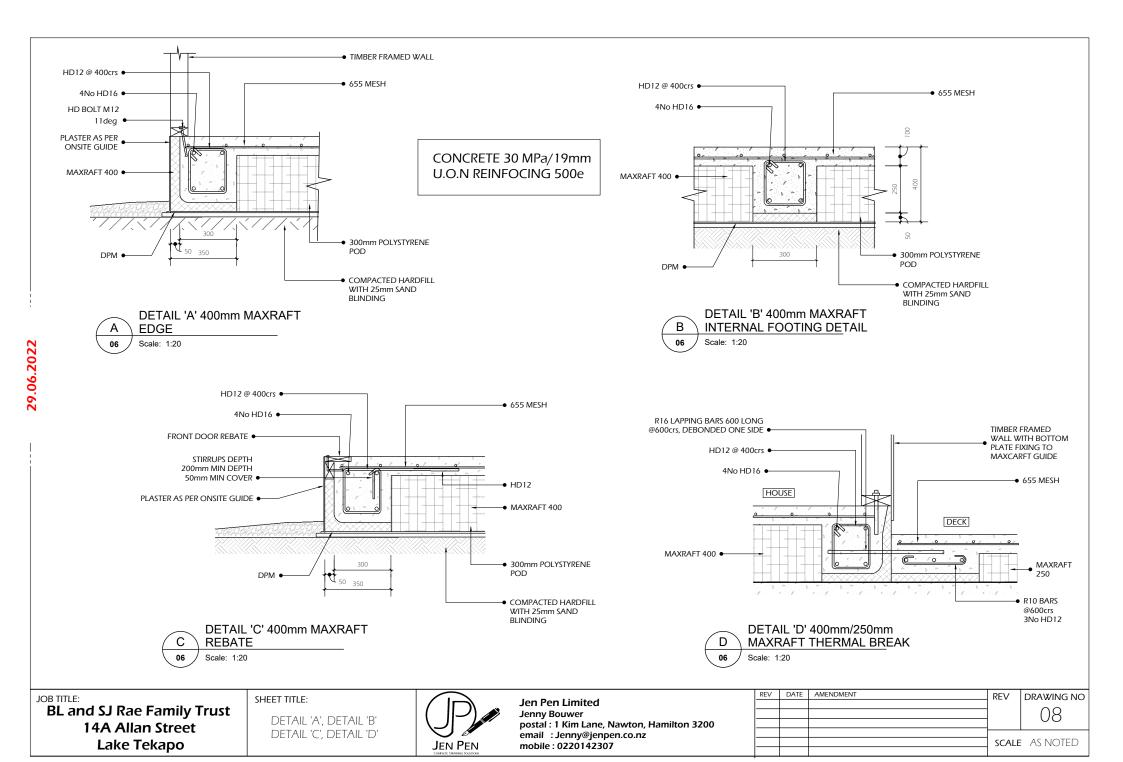


Jen Pen Limited

Jenny Bouwer
postal : 1 Kim Lane, Nawton, Ham
email : Jenny@jenpen.co.nz
mobile : 0220142307

	REV	DATE	AMENDMENT	REV	DRAWING NO
					0.5
					()5
milton 3200					
				SCALE	as noted



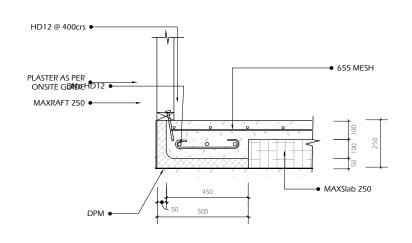


mobile: 0220142307

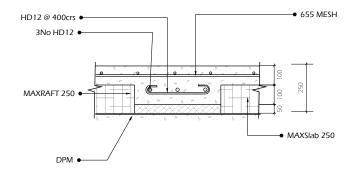
JEN PEN

**SCALE** AS NOTED

Lake Tekapo



CONCRETE 30 MPa/19mm U.O.N REINFOCING 500e

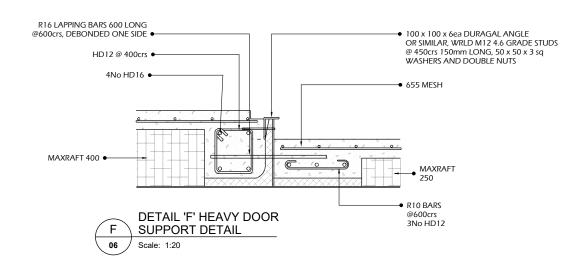


DETAIL 'E' 250mm MAXRAFT EDGE

06 Scale: 1:20

DETAIL 'G' 250mm INTERNAL FOOTING DETAIL

Scale: 1:20



JOB TITLE

BL and SJ Rae Family Trust 14A Allan Street Lake Tekapo SHEET TITLE:

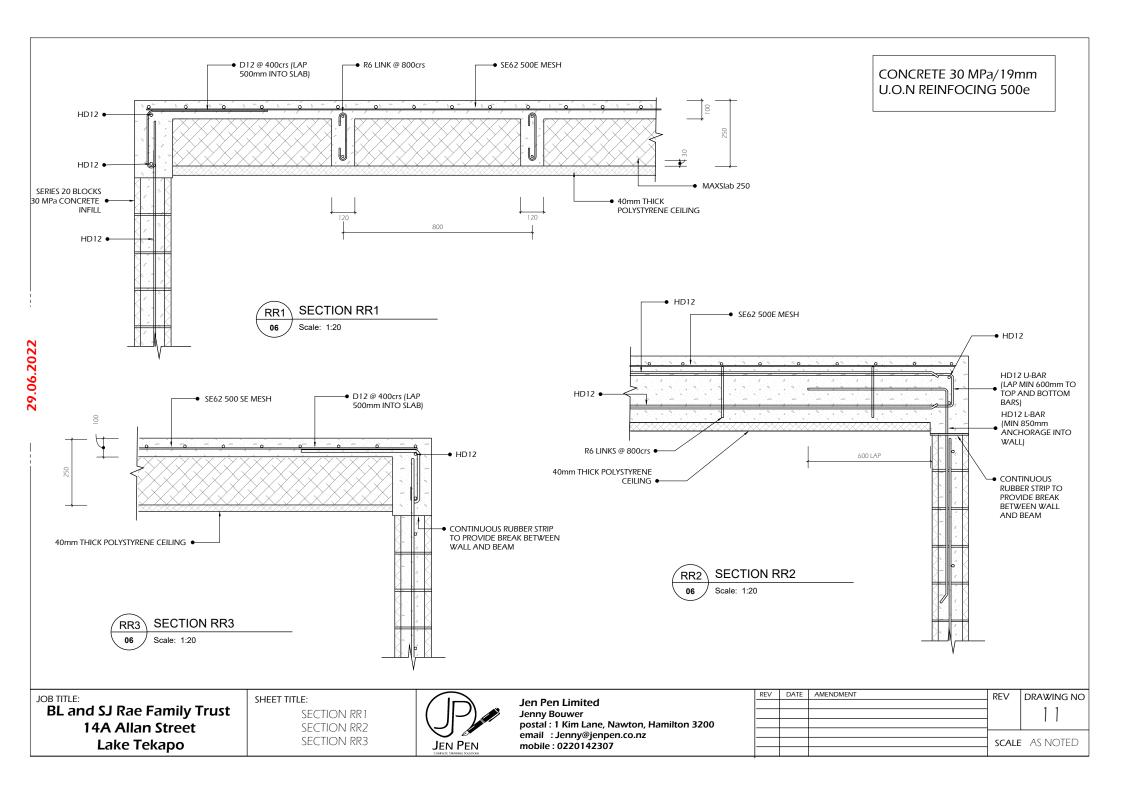
DETAIL "E" DETAIL "F" DETAIL "G"

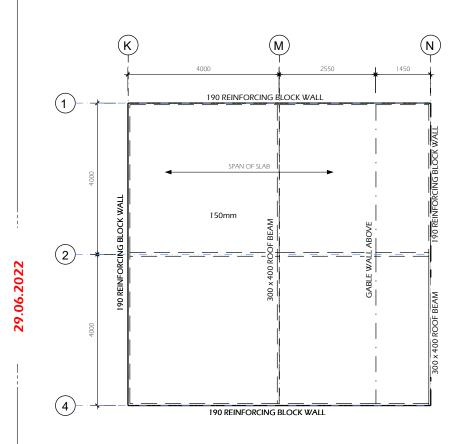


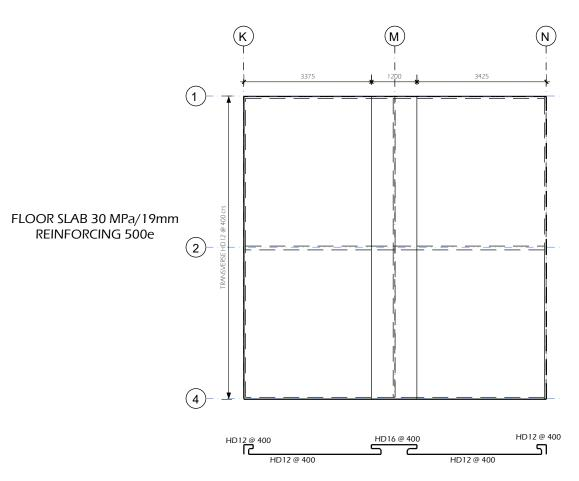
Jen Pen Limited Jenny Bouwer

postal: 1 Kim Lane, Nawton, Hamilton 3200

REV	DATE	AMENDMENT	REV	drawing no
			SCALE	AS NOTED







GARAGE/WORKSHOP FLOOR SLAB

BL and SJ Rae Family Trust 14A Allan Street Lake Tekapo

SHEET TITLE:

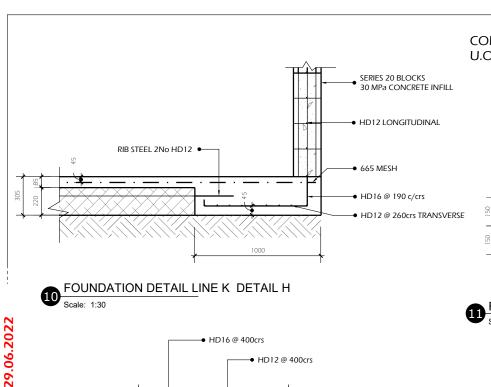
Garage and Workshop Floor slab



Jen Pen Limited Jenny Bouwer

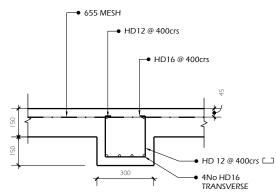
postal: 1 Kim Lane, Nawton, Hamilton 3200 email: Jenny@jenpen.co.nz mobile: 0220142307

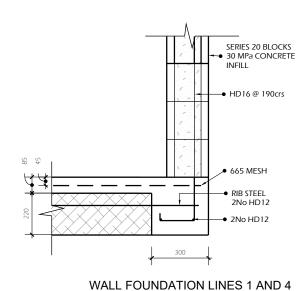
REV	DATE	AMENDMENT	REV	DRAWING NO
				1 🔿
			SCALE	: AS NOTED
			3CALE	: //3/NOTED



HD16 @ 400crs

### CONCRETE 30 MPa/19mm U.O.N REINFOCING 500e





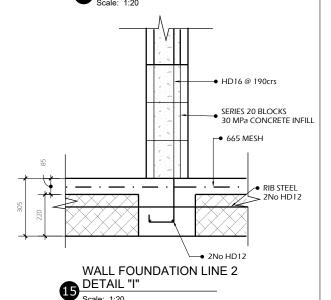
DETAIL J

FLOOR SLAB TRANSVERSE BEAMS
Scale: 1:20

 HD12 @ 400crs HD12 LONGITUDINAL HD16 @ 190crs SERIES 20 BLOCKS 30 MPa CONCRETE INFILL

→ HD12 @ 400crs ◆ HD12 @ 400 crs SERIES 20 BLOCKS 30 MPa CONCRETE INFILL • ◆ HD16 @ 190crs HD12 LONGITUDINAL





# TYPICAL DETAIL TOP LINE 2

BL and SJ Rae Family Trust 14A Allan Street Lake Tekapo

SHEET TITLE:

Foundation Details



Jen Pen Limited Jenny Bouwer

postal: 1 Kim Lane, Nawton, Hamilton 3200

	REV	DATE	AMENDMENT	REV	DRAWING NO
I					
I					1 7
I					1 )
I					
I				SCALE	: AS NOTED
I					

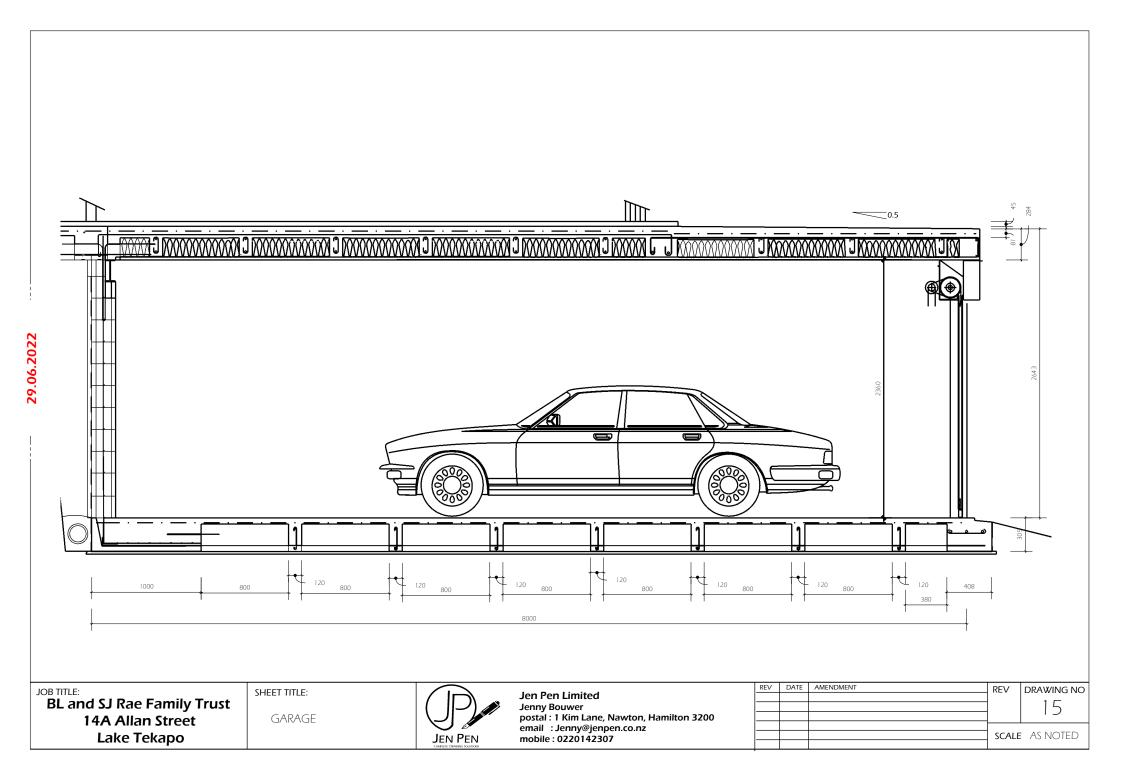
email : Jenny@jenpen.co.nz

mobile: 0220142307

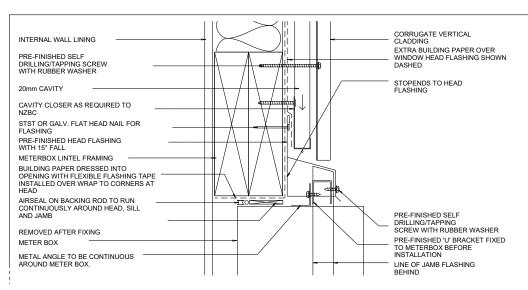
JEN PEN

Lake Tekapo

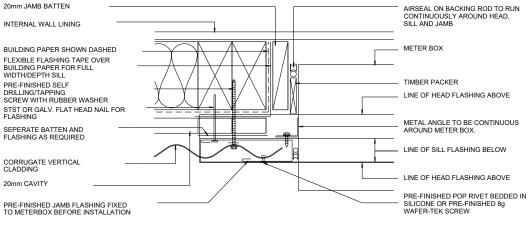
**SCALE** AS NOTED







## METER BOX HEAD - CORRUGATED WALL CLADDING



METER BOX HEAD - CORRUGATED WALL CLADDING

Scale: NTS

**BL and SJ Rae Family Trust** 14A Allan Street Lake Tekapo

SHEET TITLE:

CORRUGATED CONSTRUCTION DETAILS



Jen Pen Limited Jenny Bouwer

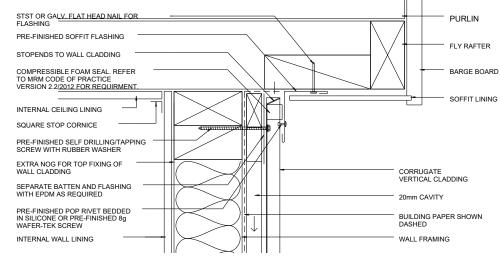
postal: 1 Kim Lane, Nawton, Hamilton 3200

email: Jenny@jenpen.co.nz mobile: 0220142307

		LINE OF JAMB FLASHING BEHIND
METAL ANGLE TO BE CONTINUOUS AROUND METER BOX.		PRE-FINISHED SELF DRILLING/TAPPING
FLEXIBLE FLASHING TAPE OVER BUILDING PAPER FOR FULL WIDTH/DEPTH SILL		SCREW WITH RUBBER WASHER
METER BOX		STOPENDS TO SILL FLASHING
MIN. 8mm PACKER		PRE-FINISHED SILL FLASHING
AIRSEAL ON BACKING ROD TO RUN CONTINUOUSLY AROUND HEAD, SILL AND JAMB	200	COMPRESSIBLE FOAM SEAL. REFER TO MRM CODE OF PRACTICE VERSION
BUILDING PAPER SHOWN DASHED		2.2 /2012 FOR REQUIRMENT.
SEPARATE BATTEN AND FLASHING WITH EPDM AS REQUIRED		
PRE-FINISHED SECONDARY FLASHING	<del>                                     </del>	
PRE-FINISHED SELF DRILLING/TAPPING SCREW WITH RUBBER WASHER		PRE-FINISHED POP RIVET
STST OR GALV. FLAT HEAD NAIL FOR FLASHING		BEDDED IN SILICONE OR PRE- FINISHED 8g
20mm CAVITY —	<del>                                     </del>	WAFER-TEK SCREW
INTERNAL WALL LINING	4    \	CORRUGATE VERTICAL CLADDING

LINE OF JAMP ELACHING

### METER BOX SILL - CORRUGATED WALL CLADDING



DATE AMENDMENT

### SOFFIT- CORRUGATED WALL CLADDING

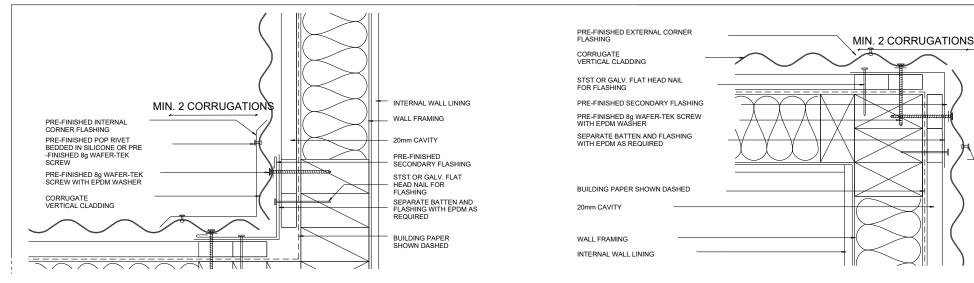
Scale: NTS

**SCALE** AS NOTED

**REV** 

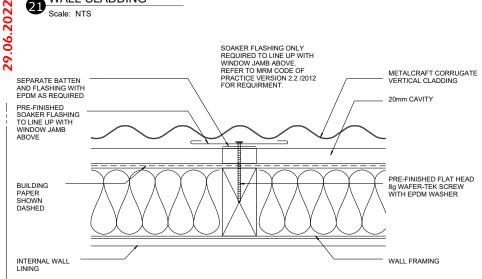
DRAWING NO

6



### **INTERNAL CORNER - CORRUGATED** WALL CLADDING

Scale: NTS

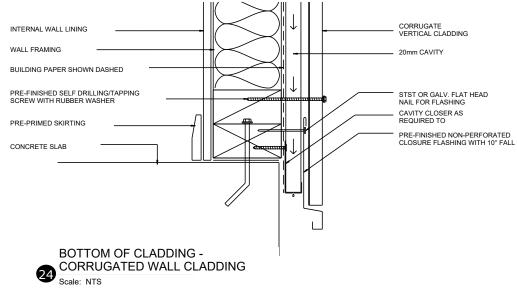


SOAKER FLASHING- CORRUGATED

Scale: NTS

### **EXTERNAL CORNER - CORRUGATED** WALL CLADDING

Scale: NTS



**BL and SJ Rae Family Trust** 14A Allan Street Lake Tekapo

WALL CLADDING

SHEET TITLE:

CORRUGATED CONSTRUCTION DETAILS



Jen Pen Limited Jenny Bouwer

postal: 1 Kim Lane, Nawton, Hamilton 3200

email: Jenny@jenpen.co.nz mobile: 0220142307

REV	DATE	AMENDMENT	REV	DRAWING NO
				4 7
				1 /
				1 /
			SCALE	: AS NOTED

CORRUGATIONS

7


Σ Z

PRE-FINISHED POP

SILICONE OR PRE-FINISHED 8g

BEDDED IN

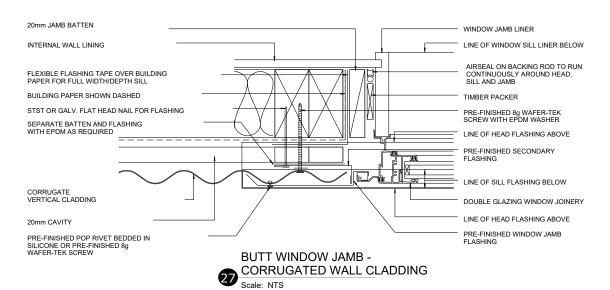
WAFER-TEK



BUTT WINDOW HEAD - CORRUGATED WALL CLADDING

Scale: NTS

BUTT WINDOW SILL - CORRUGATED WALL CLADDING



JOB TITLE:

BL and SJ Rae Family Trust 14A Allan Street Lake Tekapo SHEET TITLE:

CORRUGATE WALL CONSTRUCTION DETAIL

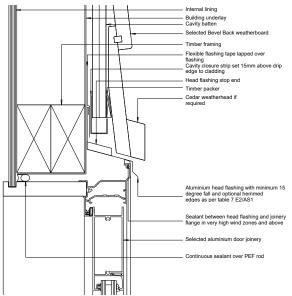


Jen Pen Limited Jenny Bouwer

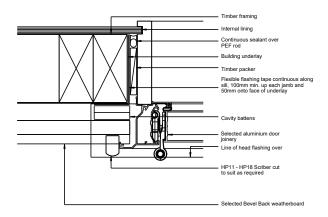
postal: 1 Kim Lane, Nawton, Hamilton 3200

REV	DATE	AMENDMENT	REV	DRAWING NO
				1 ()
				18
			SCALE	: AS NOTED

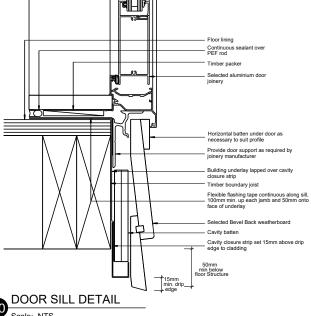












IOD TITLE

BL and SJ Rae Family Trust 14A Allan Street Lake Tekapo SHEET TITLE:

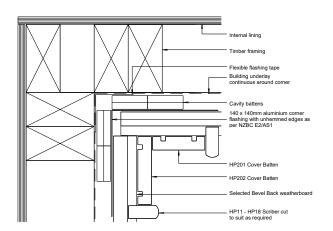
BEVEL BACK DETAIL WINDOW



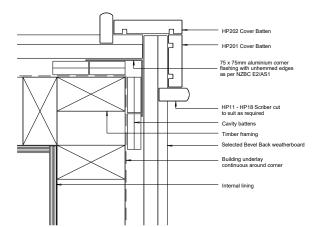
Jen Pen Limited Jenny Bouwer

postal : 1 Kim Lane, Nawton, Hamilton 3200

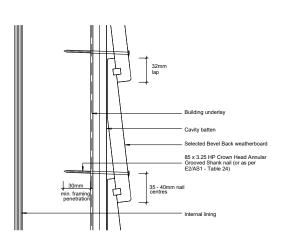
REV	DATE	AMENDMENT	REV	drawing no 19
			SCALE	AS NOTED



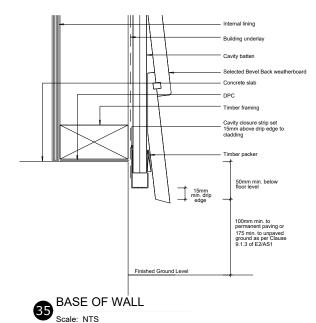
# 31 INTERNAL CORNER BOXED



EXTERNAL CORNER BOXED
Scale: NTS

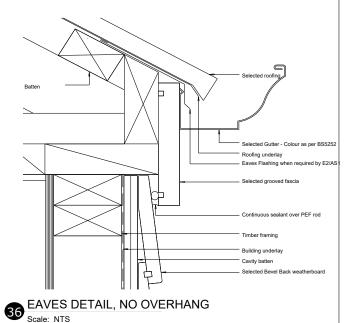


# GENERAL DETAIL CAVITY FIX





100mm min



Building underlay Selected Bevel Back

Floor structure

Timber framing

behind building

DPC
Cavity closure strip set
15mm above drip edge to

cladding

50mm min

structure

35mm min.

Corner fillet

15mm min. drip edge Timber packer

150mm

upstand

membrane

membrane carry up

wrap past wall framing bottom

IOD TITI E

BL and SJ Rae Family Trust 14A Allan Street Lake Tekapo SHEET TITLE:

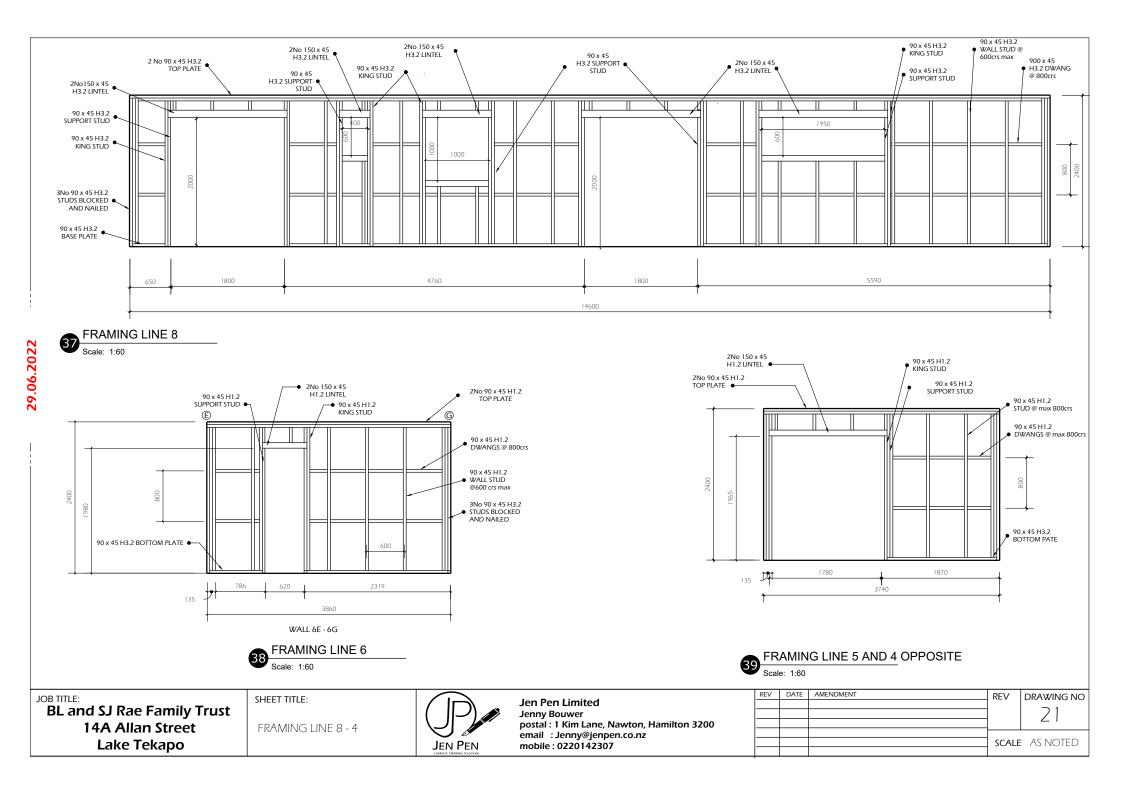
BEVEL BACK CONSTRUCTION DETAIL

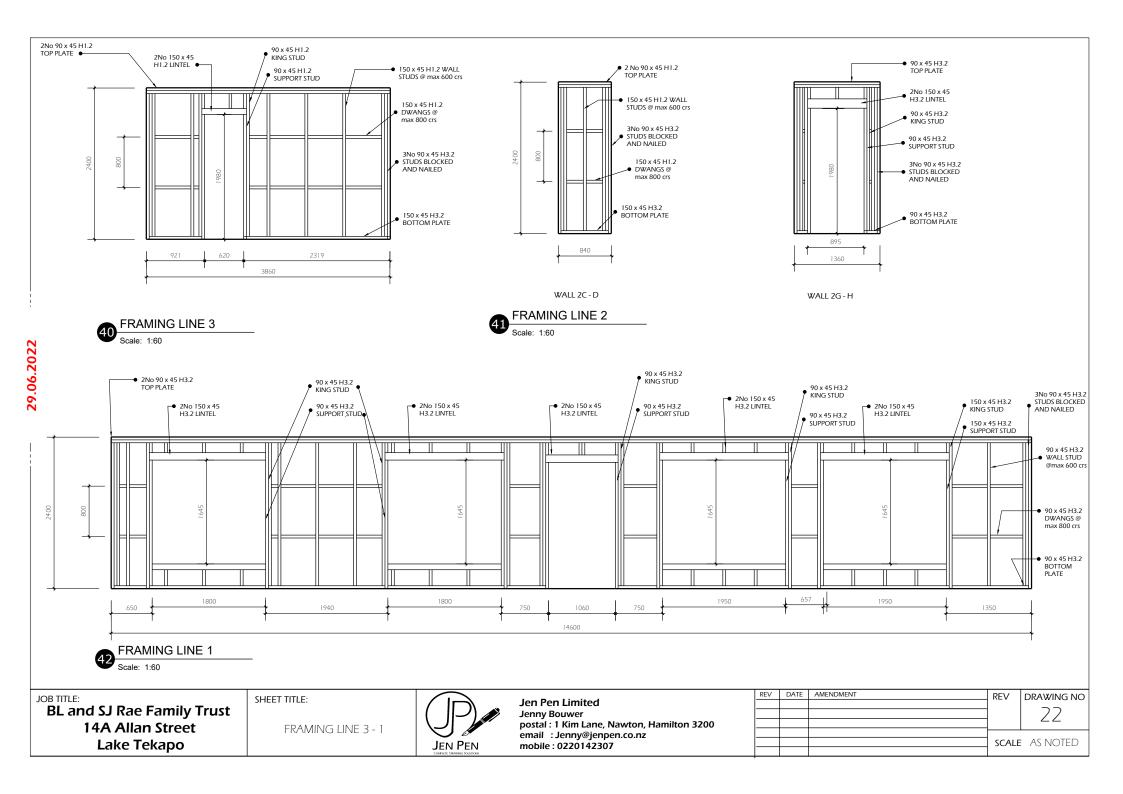


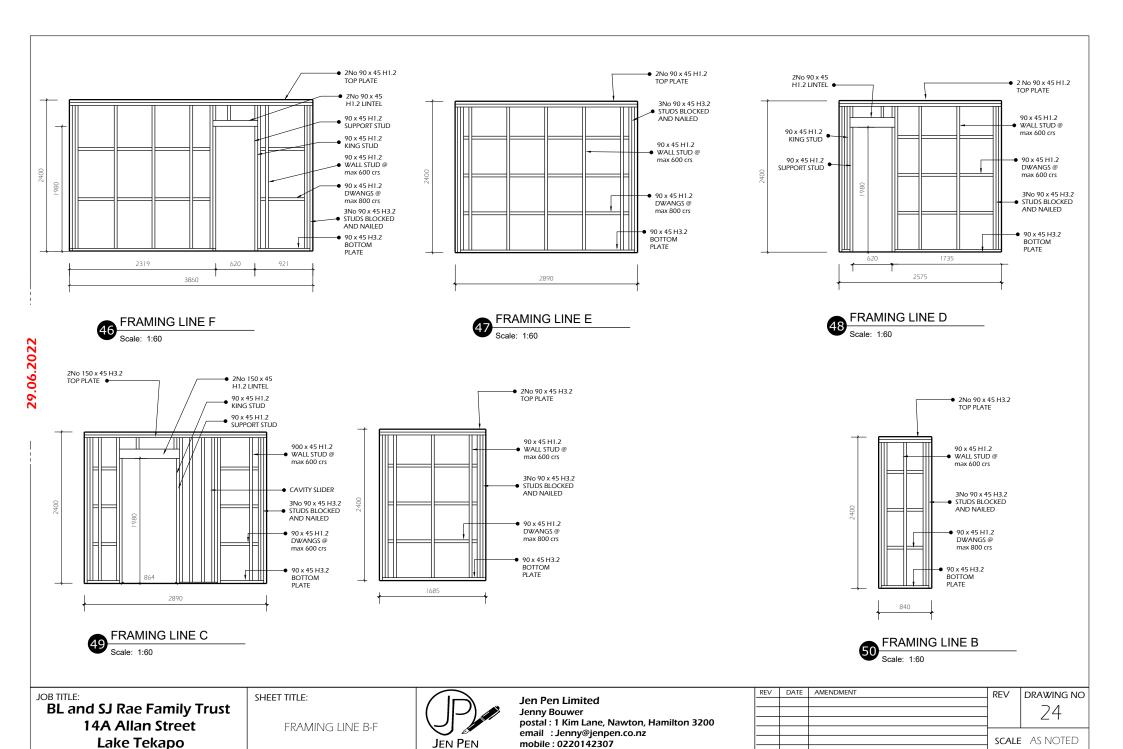
Jen Pen Limited Jenny Bouwer

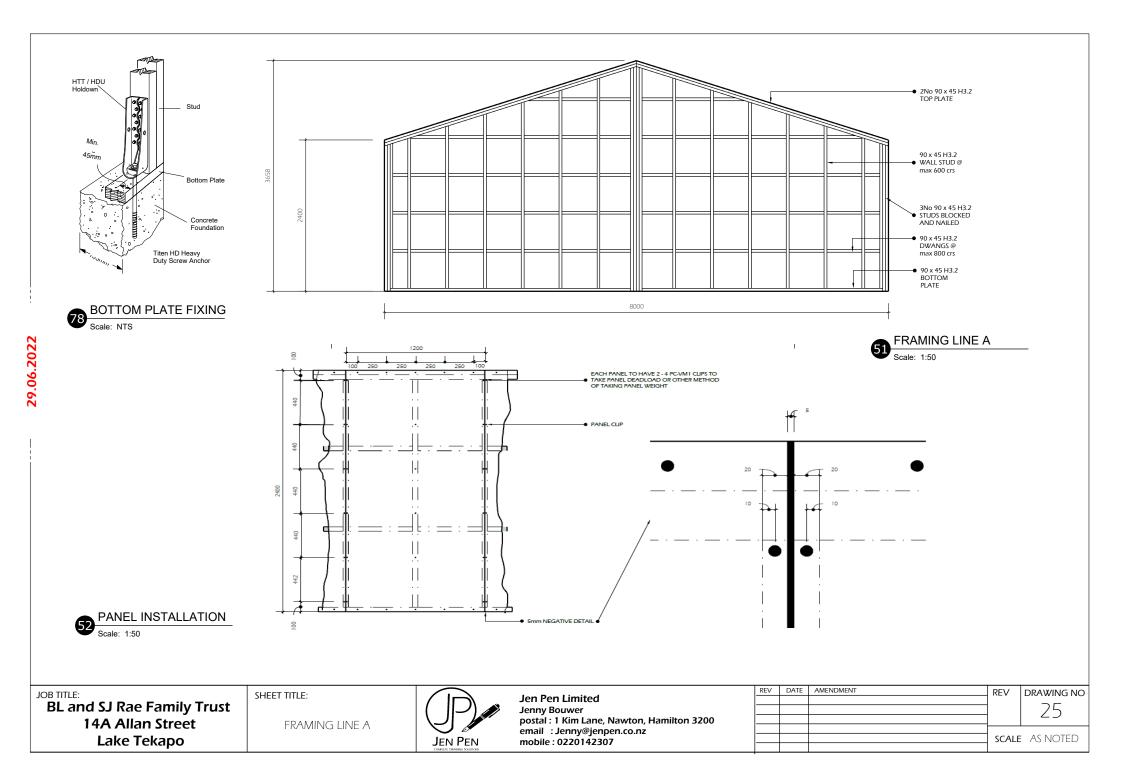
postal: 1 Kim Lane, Nawton, Hamilton 3200

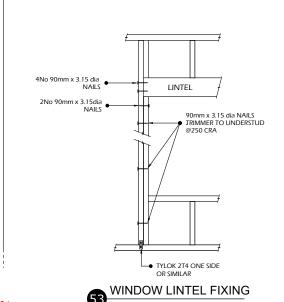
REV	DATE	AMENDMENT	REV	DRAWING NO
			SCALE	: AS NOTED

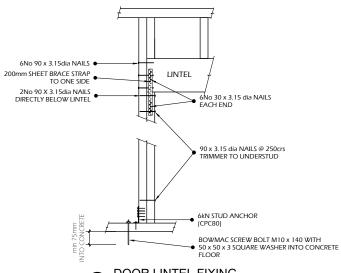


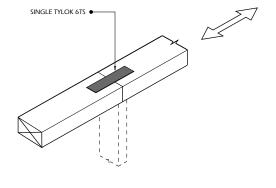






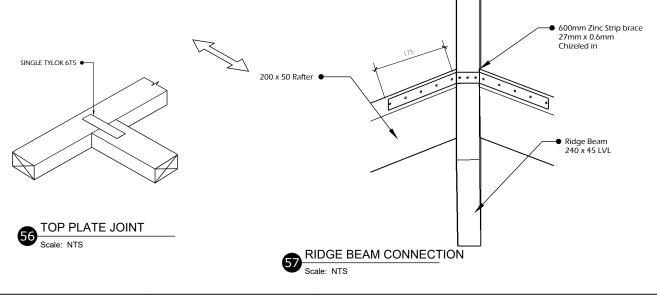


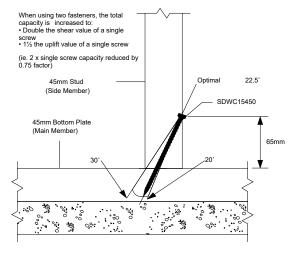




# DOOR LINTEL FIXING

# TOP PLATE JOINT OVER STUD





STUD TO BOTTOM PLATE
Scale: NTS

IOD TITI E

BL and SJ Rae Family Trust 14A Allan Street Lake Tekapo SHEET TITLE:

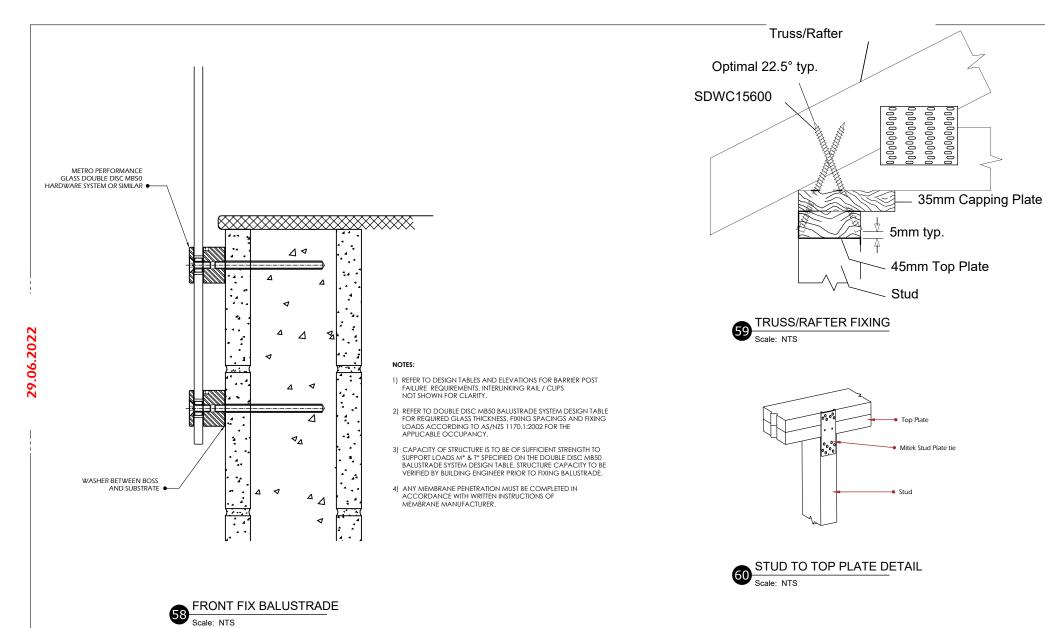
CONSTRUCTION DETAILS



Jen Pen Limited Jenny Bouwer

postal : 1 Kim Lane, Nawton, Hamilton 3200

REV	DATE	AMENDMENT	REV	DRAWING NO
				26
				20
			SCALE	AS NOTED



IOD TITLE

BL and SJ Rae Family Trust 14A Allan Street Lake Tekapo SHEET TITLE:

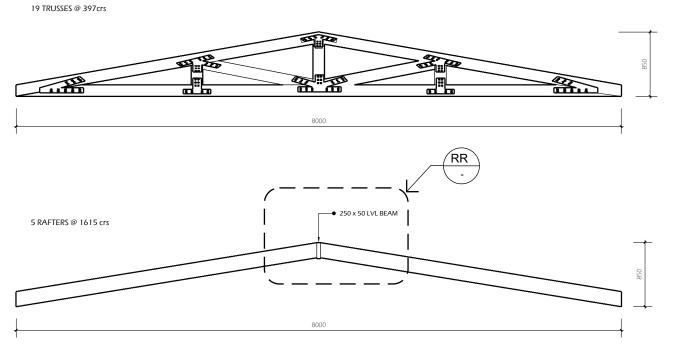
CONSTRUCTION DETAILS



Jen Pen Limited Jenny Bouwer

postal : 1 Kim Lane, Nawton, Hamilton 3200

REV	DATE	AMENDMENT	REV	DRAWING NO 27
			CCALE	: AS NOTED
			SCALE	: YZ MOJED



150 x 50 RADIATA VSG8

BOOMS/CHORDS - 40 @ 4.089 - 20 @ 8.000 VERTICALS - 40 @ 125 - 20 @ 550 DIAGONALS - 40 @ 2074

200 x 50 LVL

RAFTERS - 32 @ 4.089

## TRUSSES AND RAFTER DETAIL

PURLINS: 75 x 50 VSG8 - 22 @ 7.580 150 x 50 VSG8 - 18 @ 7.060 150 x 75 VSG8 - 4 @ 7.060

INSERTS TO EAVES BEAM:

75 x 50 VSG8 - 32 @ 0.6

DOOR BEAMS

150 x 75 VSG8 - 3 @ 2000

FRONT DOOR LINTEL 300 x 150 VSG8

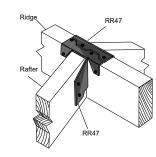
SUMMARY

150 x 50 RADIATA VSG8 :- 72 @ 4.00, 20 @ 8.000, 18 @ 7.060

75 x 50 RADIATA VSG8 :- 28 @ 7.58, 4@ 6.0 150 x 50 RADIATA VSG8 :- 2 @ 6.00

150 x 50 RADIATA VSG8 :- 2 @ 6.00 150 x 75 RADIATA VSG8 :- 4 @ 7.00 300 x 150 RADIATA VSG8:- 1 @ 8.00

300 X 130 KADIATA V300.-





JOB TITLE:

BL and SJ Rae Family Trust 14A Allan Street Lake Tekapo SHEET TITLE:

1 @ 8000

TRUSSES AND RAFTERS



Jen Pen Limited Jenny Bouwer

postal : 1 Kim Lane, Nawton, Hamilton 3200

REV	DATE	AMENDMENT	REV	DRAWING NO
				78
				20
				ACNIOTED
			SCALE	: AS NOTED
	l		1	

JOB TITLE

BL and SJ Rae Family Trust 14A Allan Street Lake Tekapo SHEET TITLE:

ROOF FRAMING LAYOUT



Jen Pen Limited Jenny Bouwer

postal : 1 Kim Lane, Nawton, Hamilton 3200

REV	DATE	AMENDMENT	REV	DRAWING NO
				70
			SCALE	: AS NOTED

postal: 1 Kim Lane, Nawton, Hamilton 3200 email: Jenny@jenpen.co.nz

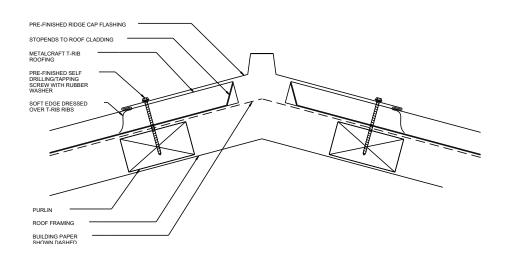
mobile: 0220142307

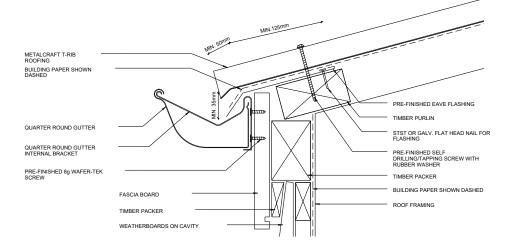
**SCALE** AS NOTED

TRUSSES AND RAFTERS

JEN PEN

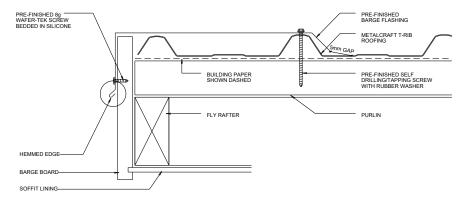
14A Allan Street Lake Tekapo













OB TITLE

BL and SJ Rae Family Trust 14A Allan Street Lake Tekapo SHEET TITLE:

Roof Flashings



Jen Pen Limited Jenny Bouwer

postal: 1 Kim Lane, Nawton, Hamilton 3200

REV	DATE	AMENDMENT	REV	DRAWING NO
			SCALE	: AS NOTED

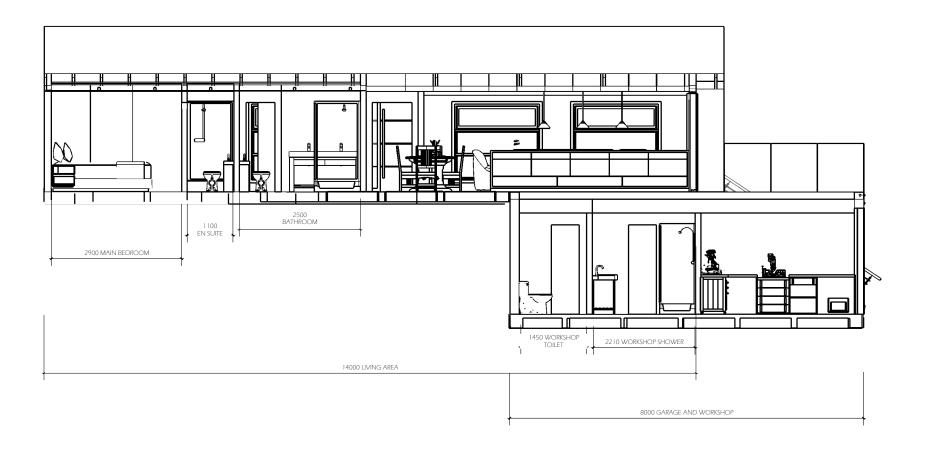
BL and SJ Rae Family Trust
14A Allan Street Lake Tekapo

Cross Section Guide



Jenny Bouwer
postal: 1 Kim Lane, Nawton, Hamilton 3200
email : Jenny@jenpen.co.nz
mobile: 0220142307

REV	DATE	AMENDMENT	REV	DRAWING NO
				32
			SCALE	AS NOTED





BL and SJ Rae Family Trust
14A Allan Street Lake Tekapo

SHEET TITLE:

Cross Section AA

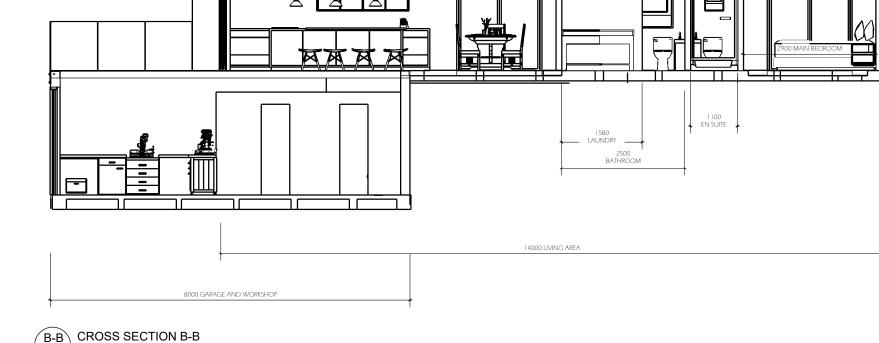


Jen Pen Limited

Jenny Bouwer

postal: 1 Kim Lane, Nawton, Hamilton 3200 email: Jenny@jenpen.co.nz mobile: 0220142307

REV	DATE	AMENDMENT	REV	DRAWING NO
				1 77
				1 55
			CCALE	: AS NOTED
			3CALE	: //3/NOILD



BL and SJ Rae Family Trust
14A Allan Street Lake Tekapo

Scale: 1:80

SHEET TITLE:

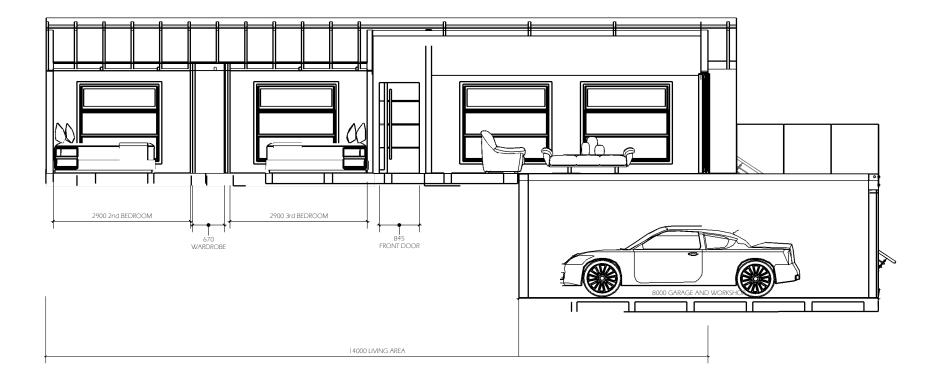
Cross Section B-B



Jen Pen Limited Jenny Bouwer

postal: 1 Kim Lane, Nawton, Hamilton 3200 email: Jenny@jenpen.co.nz mobile: 0220142307

REV	DATE	AMENDMENT	REV	DRAWING NO
				J <del>T</del>
			SCALE	: AS NOTED





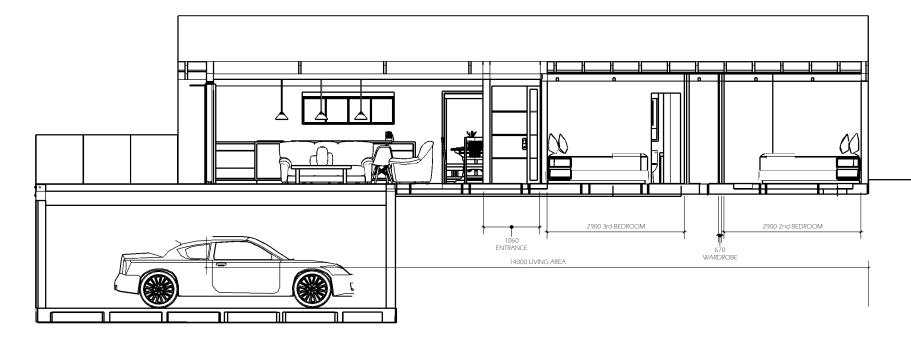
SHEET TITLE:

Cross Section C-C



Jen Pen Limited

REV	DATE	AMENDMENT	REV	DRAWING NO
				35
			SCALE	: AS NOTED
			l	







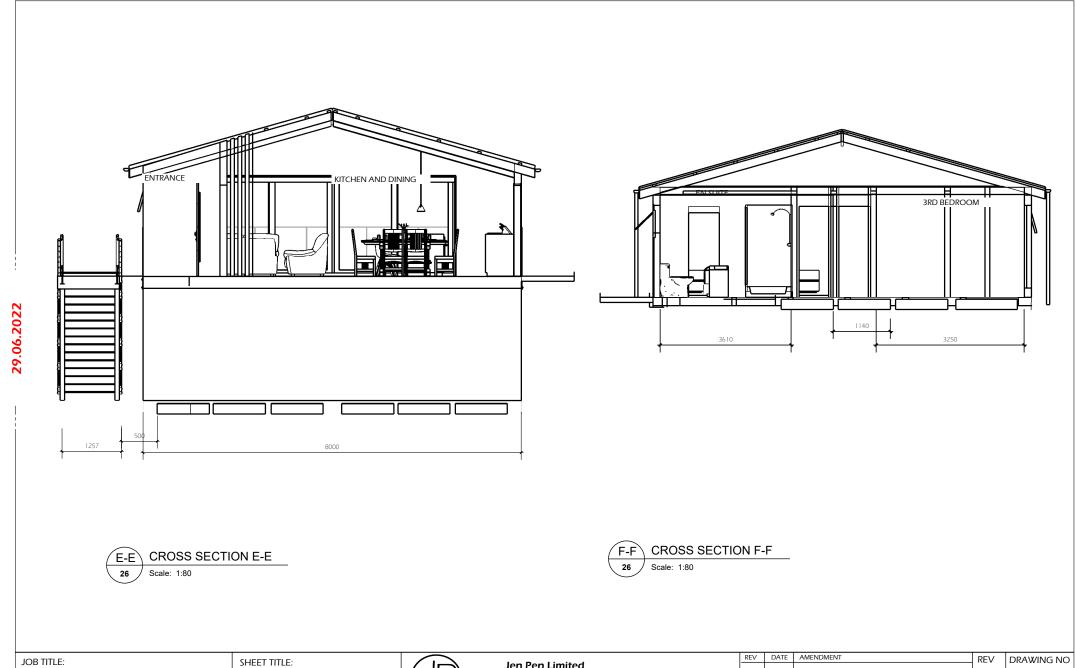
SHEET TITLE:

Cross Section D-D



Jen Pen Limited Jenny Bouwer

REV	DATE	AMENDMENT	REV	DRAWING NO
				¬ /
				1 36
				•
			SCALE	: AS NOTED



Cross Section E-E Cross Section F-F

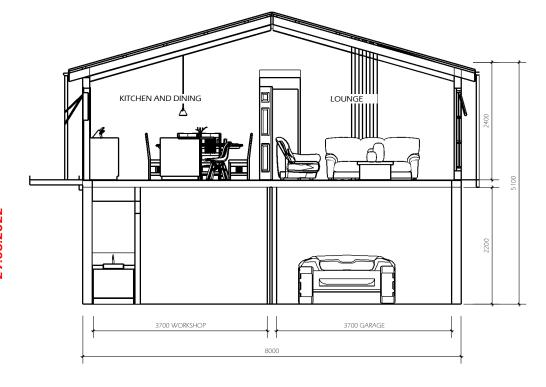


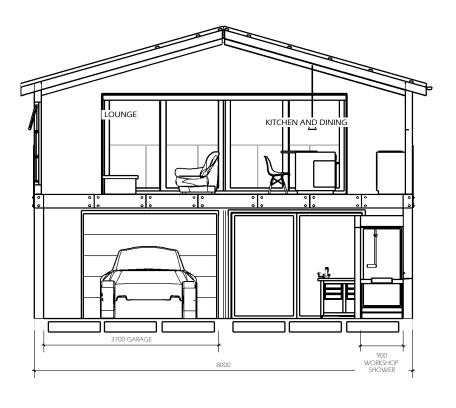
Jen Pen Limited Jenny Bouwer

3200

postal	: 1 Kim Lane, Nawton, Hamilton 32
email	: Jenny@jenpen.co.nz
mobile	: 0220142307

REV	DATE	AMENDMENT	REV	DRAWING NO
			SCALE	AS NOTED





CROSS SECTION G-G G-G Scale: 1:80

CROSS SECTION H-H Scale: 1:80

BL and SJ Rae Family Trust 14A Allan Street Lake Tekapo

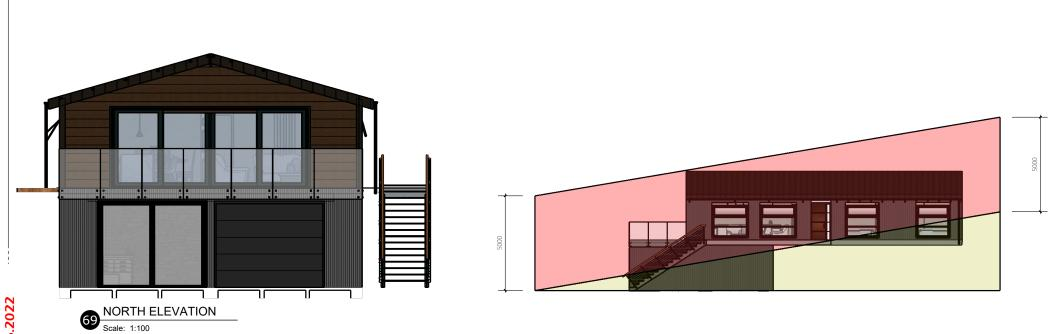
## SHEET TITLE:

Cross Section G-G Cross Section H-H



Jen Pen Limited

REV	DATE	AMENDMENT	REV	DRAWING NO
			SCALE	: AS NOTED





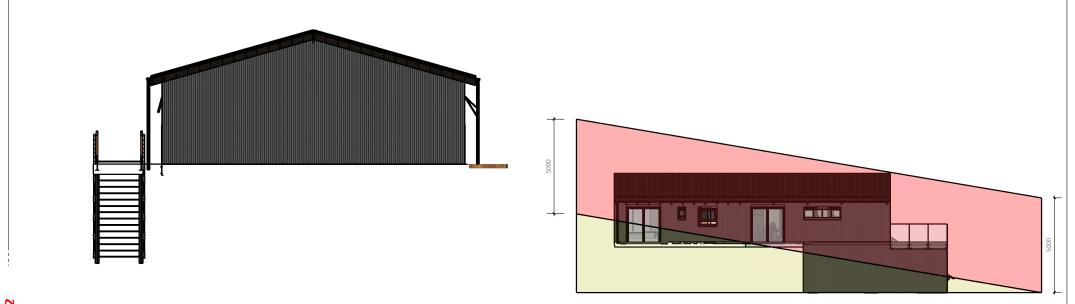
SHEET TITLE:


NORTH AND WEST ELEVATIONS



Jen Pen Limited Jenny Bouwer postal: 1 Kim Lane, Nawton, Hamilton 3200 email: Jenny@jenpen.co.nz mobile: 0220142307

REV	DATE	AMENDMENT	REV	DRAWING NO
				20
				39
ļ				ACNIOTED
			SCALE	as noted





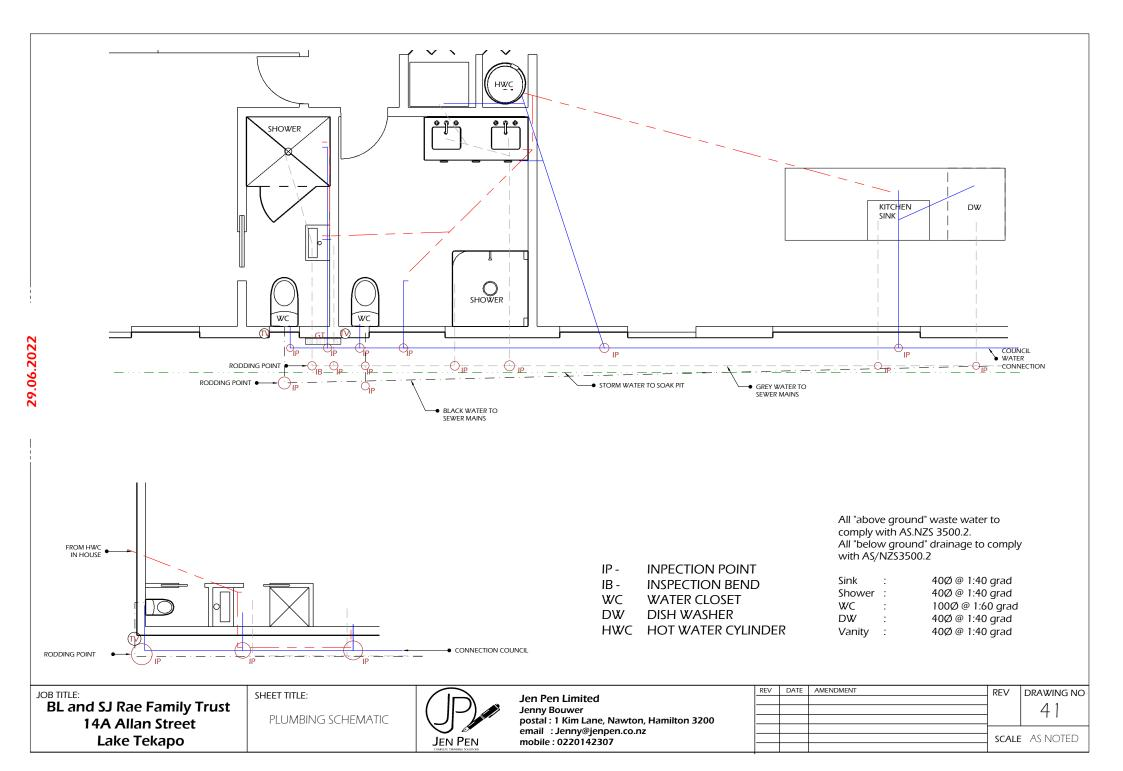
SHEET TITLE:

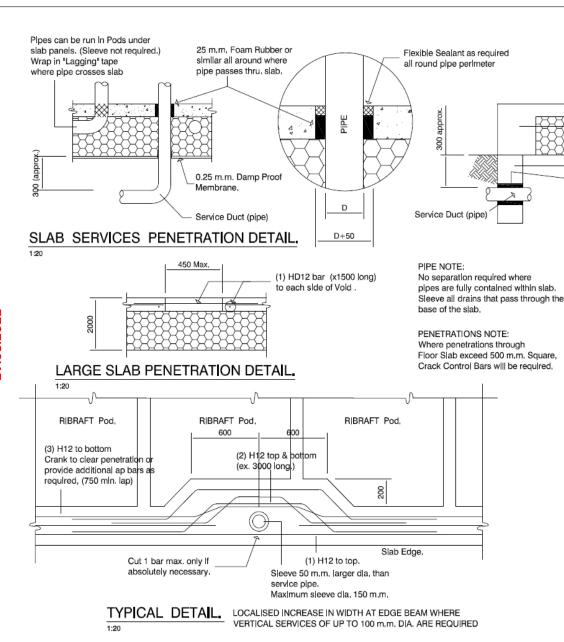
SOUTH AND EAST ELEVATIONS



Jen Pen Limited

REV	DATE	AMENDMENT	REV	DRAWING NO
				10
				40
			SCALE	: AS NOTED





Flexible Sealant as required 50 m.m. Dla.max.Plpe with sleeve all round pipe perimeter 50 m.m. larger diameter located in

central part of beam, Polystyrene packing all around pipe.

Provide H12 lap bar to centre H12. Edge Beam

Pass plpe through edge beam Avoid all reinforcing bars (Sleeve not required.) Wrap In "Lagging" tape

Edge Beam

## FOUNDATION SERVICES PENETRATION DETAILING.

Edge Beam.

Foundation wall

around pipe.

Polystyrene packing all

Note: Penetration sleeve

50 m.m. larger than pipe.

Ideally, services ducts shall be conveyed underground to their plan location then brought up through the polystyrene pod and the concrete floor slab, but this may not always be possible. Services shall not be placed within any concrete except to cross that section of concrete i.e. services shall not run along ribs or edge beams.

The maximum diameter of the services shall be as outlined in table below,

MAXIMUM DIAMETER OF PIPE SERVICES						
ELEMENT	VERTICAL SERVICES	HORIZONTAL SERVICES				
300mm wlde edge beam	50mm in a duct 50mm larger diameter than pipe	50mm In a duct 50mm larger diameter than pipe, unless detalled as per note 1.				
500mm localised wide edge beam	100mm in a duct 50mm larger diameter than pipe	50mm in a duct 50mm larger diameter than pipe, see note 1,				
300mm wide Internal load bearing rib	50mm in a duct 50mm larger diameter than pipe	50mm in a duct 50mm larger diameter than pipe, see note 1,				
100mm wide Internal rib	NII	50mm in a duct 50mm larger diameter than pipe, see note 1,				
Slab	110mm in a duct 50mm larger diameter than pipe or for large services 450mm square see also note 2.	NII				

(1) The need for a duct 50mm larger than the service diameter can be deleted when the pipe work does not cross the interface between the bottom of the RibRaft system and the ground at any point along its length. An example would be services laid within the plane of the pods and passing through the edge beam and discharging to a gully trap or similar. In these cases the diameter of the service can be increased to a maximum of 100mm and a service duct is not required. The pipe work shall be wrapped in Lagging tape where it crosses concrete elements to prevent adhesion between the concrete and pipe work.

**BL and SJ Rae Family Trust** 14A Allan Street Lake Tekapo

SHEET TITLE:

MAXRaft Penetration and Remedial Details

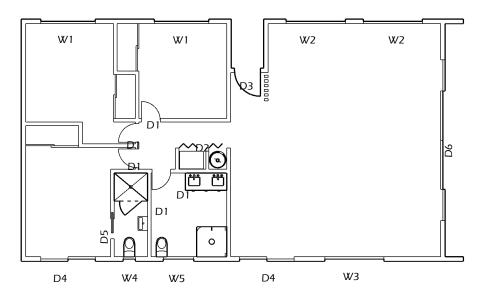


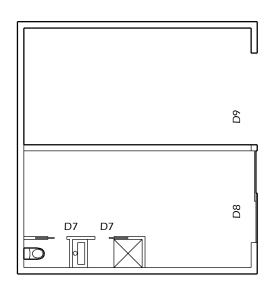
Jen Pen Limited Jenny Bouwer

postal: 1 Kim Lane, Nawton, Hamilton 3200

email: Jenny@jenpen.co.nz mobile: 0220142307

REV	DATE	AMENDMENT	REV	DRAWING NO
				47
				1 ∠
			SCALE	: AS NOTED





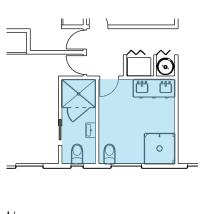
SHEET TITLE:

Window and Door Schedule



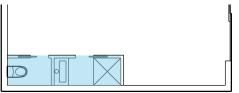
Jen Pen Limited Jenny Bouwer

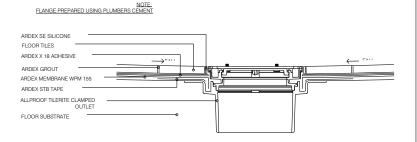
REV	DATE	AMENDMENT	REV	DRAWING NO
			SCALE	: AS NOTED



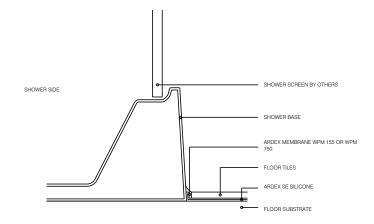
AREAS TO BE WATERPROOFED

BATHROOM WALLS TO HAVE HARDIES TILE BOARD FITTED AND THEN 600 X 300 WALL TILES APPLIED

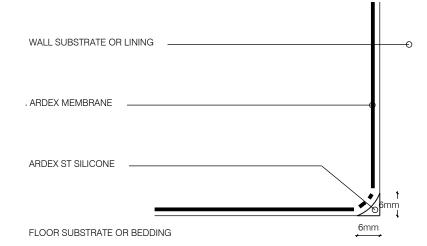














BL and SJ Rae Family Trust 14A Allan Street Lake Tekapo

SHEET TITLE:

Waterproofing



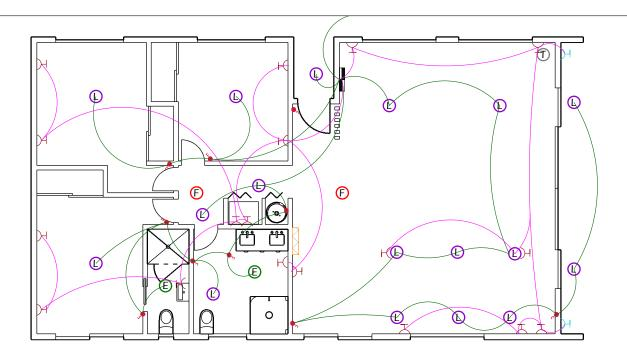
Jen Pen Limited

Jenny Bouwer

postal: 1 Kim Lane, Nawton, Hamilton 3200

						•
email	: Jenny	@j	enp	en.	co.r	١z
nobile	: 0220	142	230	7		

REV	DATE	AMENDMENT	REV	DRAWING NO
				4 -
				1 45
			SCALE	: AS NOTED
			3C/1LL	. 75110120



- Light (combination of down lights CA135 and center lights)
- Battery operated photoelectric Smoke Alarms
- Bathroom Ventilation Heat Fan Light
- TV Point with Power
- Outlet with Data
- **Exterior Waterproof Outlet**
- Light Switch
- **Switchboard**

PKA71 High Wall Heat Pump with Wi-Fi

Electrical Layout to be confirmed by owners and project electrician

**BL and SJ Rae Family Trust** 14A Allan Street Lake Tekapo

SHEET TITLE:

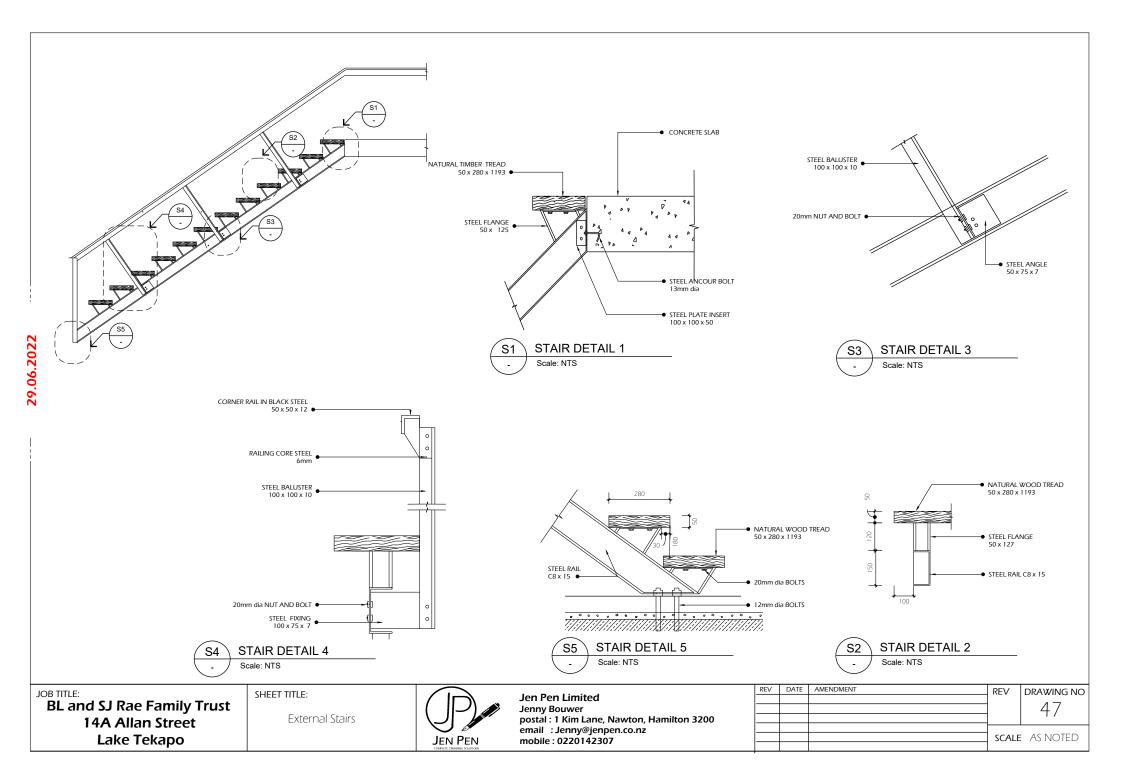
Electrical

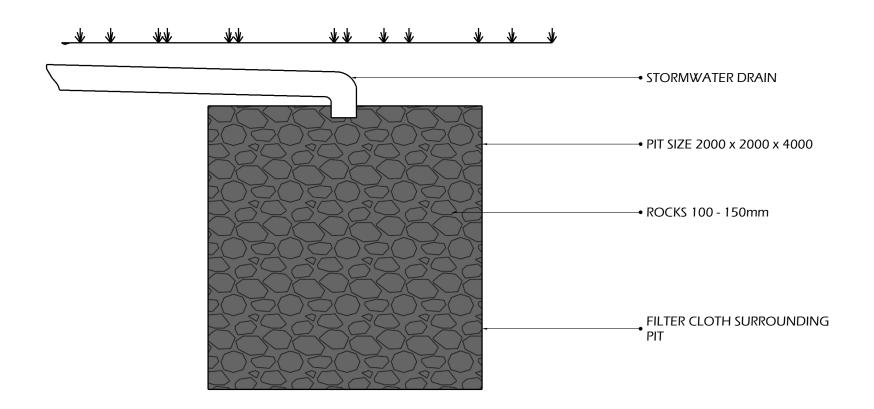


Jen Pen Limited Jenny Bouwer

<b>©</b>	E C
X	© The state of the
	B

REV	DATE	AMENDMENT	REV	DRAWING NO
				4 (
				46
				10
			SCALE	: AS NOTED





SHEET TITLE:

Soak Pit



Jen Pen Limited Jenny Bouwer

REV	DATE	AMENDMENT	REV	DRAWING NO
				4.0
				48
				10
			SCALE	: AS NOTED